

ISIN: IE00BDT6DM21 (C - Share EUR) NAV: 118.16 EUR

# U ACCESS (IRL) CHEYNE ARBITRAGE UCITS

# Monthly Institutional Factsheet | 28.03.2024

Marketing communication for Professional Investors in Switzerland or Professional Investors as defined by the relevant laws, The classification of the fund(s) as per the Sustainable Finance Disclosure Regulation (SFDR) is available on ubp.com or in the latest prospectus.

# **PERFORMANCE & KEY METRICS**

PERFORMANCE			
	Fund <sup>1</sup>		
March 2024	1.07%		
YTD	1.04%		
1Y	5.01%		
3Y	6.24%		
5Y	13.33%		
10Y	-		
Since Inception*	18.16%		
2023	0.06%		
2022	3.05%		
2021	2.50%		
*Inception date : 30.04.2018			



The fund is actively managed. Past performance is not a guide to current or future results. See the disclaimer at the end

of this document.

#### • **1 YEAR-ROLLING VOLATILITY**

- Fund 25.0% 20.0% 15.0% 10.0% 5.0% 0.0% Mat-20 404-23 111-23 Mar-2A ŝ ŝ ~ ŝ പ ĉ ഹ് d' Ŷ n' .20 Ser NO Source: UBP; data as at 28.03.2024

### **KEY METRICS**

	Funu
Annualised Volatility* %	9.81
Sharpe Ratio*	0.20
Max Drawdown* %	-14.25
<sup>2</sup> Beta Equities*	0.30
<sup>3</sup> Beta Bonds*	0.32

Fund <sup>1</sup> <sup>2</sup>Correlation with Equities\* 0.50 <sup>3</sup>Correlation with Bonds\* 0.24 Size, in M EUR 23 Number of lines 103 Yield to Maturity 5.2% 4.4

\*Statistics computed over the last 5 vears

Source: Cheyne and UBP; data as at 28.03.2024

<sup>1</sup> Based on C-Share class net of fees, EUR, ISIN:IE00BDT6DM21

<sup>2</sup> Compared to the MSCI World NR (local)

<sup>3</sup> Compared to the Barclays Capital Global Aggregate

<sup>4</sup> in month

<sup>4</sup>Duration

Eurod 1

<sup>\*</sup> rebased at 100 Source: UBP; data as at 28.03.2024

# PERFORMANCE CONTRIBUTION

### BY SECTOR\*

	MTD	YTD
Aerospace/Defense	0.0%	0.0%
Banks	0.0%	0.0%
Basic Materials	-0.3%	-1.1%
Communications	0.0%	0.0%
Consumer, Cyclical	0.0%	0.0%
Consumer, Non-cyclical	0.8%	0.7%
Diversified	0.0%	0.0%
Electronics	0.0%	0.0%
Energy	0.3%	-0.2%
Financial	0.2%	0.1%
Government	0.3%	0.7%
Index	-0.1%	-0.7%
Industrial	-0.4%	0.2%
Technology	0.9%	2.7%
Utilities	0.1%	0.0%
Total	1.7%	2.3%

BY STRATEGY\*\*

	MTD	YTD
Merger Arbitrage	1.5%	1.3%
Mixed Arbitrage ex SPACS	0.0%	0.4%
SPACS***	0.0%	0.0%
Hedge	0.0%	0.0%
Cash & Other	0.3%	0.7%
Total	1.7%	2.3%

# • BY COUNTRY\*

	MTD	YTD
Australia	0.0%	0.0%
Britain	0.3%	-0.1%
Canada	0.0%	0.0%
Denmark	0.0%	0.0%
Finland	0.0%	0.1%
France	0.0%	0.4%
Germany	0.0%	0.0%
Hongkong	0.0%	0.0%
Ireland	-0.3%	-1.2%
Israel	0.0%	0.0%
Italy	0.1%	0.3%
Malta	0.0%	0.0%
Netherlands	0.1%	0.0%
Norway	0.0%	0.0%
Portugal	0.0%	0.0%
Southafrica	0.0%	0.1%
Spain	0.2%	0.8%
Sweden	0.0%	0.0%
Switzerland	0.0%	0.0%
Taiwan	0.7%	2.1%
Uae	0.1%	0.0%
Unitedstates	0.6%	-0.2%
Total	1.7%	2.3%

Source: Cheyne; data as at 28.03.2024 Performance contribution figures are shown gross of fees.

\* without financing costs

\*\* including financing costs

# TOP POSITIONS

# Top 5 Positions

Strategy	Gross % of total Gross
Silicon Motion Technology	9.74%
Central Garden & Pet Co	8.10%
Albertsons Companies Inc	6.94%
SSAB AB	6.69%
Telecom Italia SpA Savings Shares	5.79%

Source: Cheyne; data as at 28.03.2024

Individual lines may represent aggregated positions

# MONTHLY TOP 3 CONTRIBUTORS / DETRACTORS

# MAIN CONTRIBUTORS

Strategy	P&L % AUM^
Silicon Motion Technology	0.63%
Albertsons Companies Inc	0.58%
Harbour Energy PLC	0.25%

# MAIN DETRACTORS

Strategy	P&L % AUM^
TCM Group	-0.04%
Telecom Italia SpA Savings Shares	-0.03%
SSAB AB	-0.02%

Source: Cheyne; data as at 28.03.2024

Past performance is not a guide to current or future results. See the disclaimer at the end of this document. ^Performance figures are shown gross of fees

# PORTFOLIO EXPOSURES \*

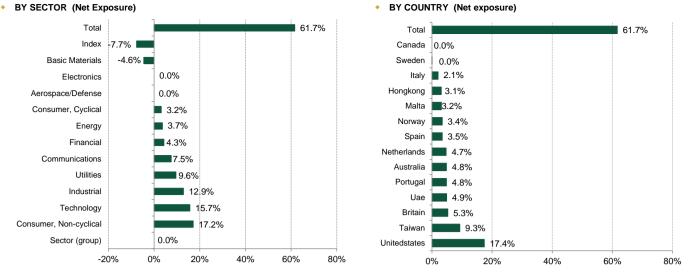
### • BY STRATEGY

Strategy	Long % AUM	Short % AUM	Net % AUM	Gross % AUM
Merger Arbitrage	95.8%	-37.6%	58.2%	133.4%
Mixed Arbitrage	22.1%	-18.7%	3.4%	40.8%
Grand Total	117.9%	-56.2%	61.7%	174.1%

\* Portfolio Exposures are shown excluding cash & others

Source: Cheyne; data as at 28.03.2024

#### BY SECTOR (Net Exposure) ٠



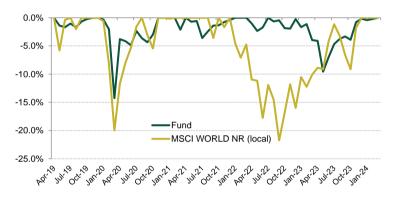
٠

\* Portfolio Exposures are shown excluding cash & others Source: Cheyne; data as at 28.03.2024

# HISTORICAL ANALYSIS

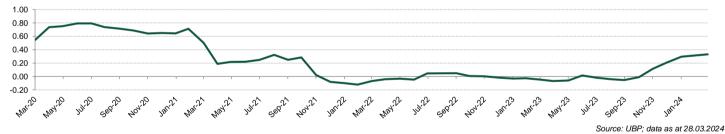
#### DRAWDOWN ANALYSIS •

		Recovery	Recovery
Trough	Drawdown	Time	Date
31.03.2020	-14.25%	8	30.11.2020
31.05.2023	-9.55%	10	28.03.2024
30.07.2021	-3.60%	6	31.01.2022
31.05.2022	-2.34%	2	29.07.2022
31.03.2021	-2.12%	1	30.04.2021
31.08.2019	-1.68%	4	31.12.2019
	31.03.2020 31.05.2023 30.07.2021 31.05.2022 31.03.2021	31.03.2020 -14.25%   31.05.2023 -9.55%   30.07.2021 -3.60%   31.05.2022 -2.34%   31.03.2021 -2.12%	Trough Drawdown Time   31.03.2020 -14.25% 8   31.05.2023 -9.55% 10   30.07.2021 -3.60% 6   31.05.2022 -2.34% 2   31.03.2021 -2.12% 1

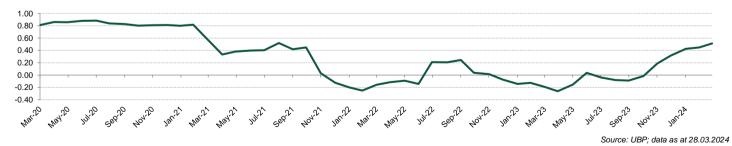


Source: UBP; data as at 28.03.2024

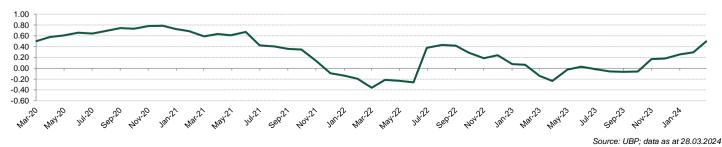
## 12 MONTH BETA EQUITY EVOLUTION



#### **12 MONTH CORRELATION EQUITY EVOLUTION** ٠







# GENERAL INFORMATION

Name	U ACCESS (IRL) Cheyne Arbitrage UCITS	ISIN⁴ (main share class)	C EUR: IE00BDT6DM21 C GBP: IE00BDT6DQ68 C USD: IE00BDT6DL14 C SEK: IE00BDT6DP51 C CHF: IE00BDT6DN38
Legal form	Irish open-ended umbrella investment company with variable capital and segregated liability between sub-funds. UCITS compliant	Bloomberg Ticker <sup>4</sup> (main share class)	C EUR: UAICACE ID C GBP: UAICACG ID C USD: UAICACU ID C SEK: UAICACS ID C CHF: UAICACC ID
Base Currency	EUR	Portfolio Manager	Cheyne Capital Management (UK) LLP
Hedged Share Classes	USD, CHF, GBP, SEK	Principal Investment Manager	Union Bancaire Privée, UBP SA
NAV Valuation Frequency	Daily	Management Company	Carne Global Fund Managers (Ireland) Limited
Inception date	30/04/2018	Depositary Bank	BNY Mellon Trust Company (Ireland) Limited
Subscription / Redemption	Daily, with 2 business days notice	Administrator	BNY Mellon Fund Services (Ireland) Designated Activity Company
Fees Structure (main share class)	1.00% Management Fee <sup>1</sup> ; 10% Performance Fee with HWM <sup>2</sup> , no hurdle	Auditor	KPMG
Registered Countries <sup>3</sup>	BE, CH, DE, ES, FI, FR, IE, IT, LU, NL, SE, UK, SG		
Alexandre des Deutstelle Manager Ess			

<sup>1</sup> Includes the Portfolio Manager Fee and the Investment Manager Fee.

<sup>2</sup> High Water-Mark is the highest peak in value that the investment fund has reached

<sup>3</sup>We remind you that depending on the country, certain share classes may or may not be registered. Please inform yourself about them before any subscription.

Subscriptions to shares of the Fund can only be made on the basis of the current Key Investor Information Document (KIID), the full prospectus of the Fund, accompanied by the latest available audited annual report and the latest semi-annual report, if published thereafter and available from the fund's headquarters, the general distributor (Union Bancaire Privée, UBP SA, Geneva), or from the local representative for their country.

<sup>4</sup> Other share classes are available

### DISCLAIMER

This is a marketing document and is intended for informational and/or marketing purposes only. It is intended to be used only by the person(s) to whom it was delivered. It may not be reproduced (in whole or in part) or delivered, given, sent or in any other way made accessible, to any other person without the prior written approval of Union Bancaire Privée, UBP SA or any entity of the UBP (Group (UBP). This document reflects the opinion of UBP as of the date of issue. This document is for distribution, publication, or use, in whole or in part, i any jurisdiction where such as "Relevant Persons." This document is directed only at Relevant Persons and must to direct such a document. In particular, this document may not be distributed, publication, or use, in whole or in part, i any jurisdiction where such distribution, publication, or use, in whole to use, in whole we been made to ensuit distribution, publication, or indirect at any person or onity at which way be considered for distribution, publication, or use, in whole or in part, i any jurisdiction or use on infancial research. It is not tendence of financial research. It is not subject to the ossign dusise the Uhited States of America. However, UBP makes no representations, provides no warranty and gives no undertaking, express or implied, regarding any of the information, projections or opinions contained herein in subject to the past performance of investment interests. **Past performance is not a guide to current or future results**. The value of investment interests can fall as well as rise. Any capital invested may be at risk and investors may not get back some or all of their information contained herein in strong and there in the downed here in such on subject to change three performances. The financial projections included in this document are 'forward-looking statements'. Forward-looking statements do not guarantee that excelts and investors may not get back some or all of their information duptation of success or take into account fees, commetsions a

Pursuant to Regulation (EU) 2019/2088 of the European Parliament and of the Council of 27 November 2019 on sustainability-related disclosures in the financial services sector (the "Disclosures Regulation" or "SFDR"), funds are required to make certain disclosures. Funds falling under the scope of Article 6 of the SFDR are those which have been deemed not to pursue an investment approach that explicitly promotes environmental or social characteristics or has sustainabile investment as their objective. The investments underlying this financial product do not take into account the EU criteria for environmentally sustainable economic activities. Notwithstanding this classification, the Investment Managers may take account of certain sustainability risks as further described in the fund's prospectus. Funds falling under the scope of Articles 8 or 9 of the SFDR are those subject to sustainability in the meaning of the SPID R in sustainability risks as stipulated in the SFDR are described in the prospectus. In addition, unless otherwise specified, all funds apply the UBP Responsible Investment policy, which is available on <u>https://www.ubp.com/en/investment-expertise/responsible-investment</u>

UBP relies on information and data collected from ESG third party data providers which may prove to be incorrect or incomplete. Although UBP applies a proven selection process of such third-party providers, its processes and proprietany ESG methodology may not necessarily capture appropriately the ESG risks. Indeed, data related to sustainability risks or PAI are today either not available or not yet systematically and fully disclosed by issuers, may be incomplete and may follow various methodologies. Most of the ESG factors information is based on historical data that they may not reflect the future ESG performance or risks of the investments

ESG information providers: Although Union Bancaire Privée, UBP SA, ESG information providers (the "ESG Parties") obtain information from sources they consider reliable, none of the ESG Parties warrants or guarantees the originality, accuracy and/or completeness of any data herein. None of the ESG Parties makes any express or implied warranties of any kind, and the ESG Parties hereby expressly disclaim all warranties of merchantability and fitness for a particular purpose, with respect to any data herein. None of the ESG Parties shall have any liability for any errors or omissions in connection with any data herein. Further, without limiting any of the foregoing, in no event shall any of the ESG Parties have any liability for any direct, indirect, special, punitive, consequential or any other damages (including lost profits) even if notified of the possibility of such damages.

Any subscriptions not based on the funds' latest prospectus, KIDs or KIIDs (as appropriate), annual or semi-annual reports or other relevant legal documents (the 'Funds' Legal Documents') shall not be acceptable. The Swiss representative is 1741 Fund Solutions AG, Burggraben 16, 9000 St. Gallen, Switzerland, The Swiss paying agent is "falco AG, Bahnhotstrasse 4, 6430 Schwyz, Switzerland, The Funds' Legal Documents (the 'Funds' Legal Documents') shall not be acceptable. The Swiss representative is 1741 Fund Solutions AG, Burggraben 16, 9000 St. Gallen, Switzerland, The Swiss prepresentative. The KID is also available in the local language of each courtry where the share class is registered and available on volu UBP Website: https://www.ubp.com/infunds.html.The Englis hereino of the front gas valiable on wavelable on mww.ubp.com. The summary of investor rights associated with an investment is available on carnegroup.com. The fund's management company may decide to terminate or cause to terminate the arrangements made for the marketing of its collective investment undertakings in accordance with Article 9036 SC.

#### This content is being made available in the following countries:

Switzerland: UBP is authorised and regulated in Switzerland by the Swiss Financial Market Supervisory Authority (FINMA). The head office is Union Bancaire Privée, UBP SA, 96-98 rue du Rhône, P.O. Box 1320, 1211 Geneva 1, Switzerland.

### ubp@ubp.com | www.ubp.com

United Kingdom: UBP is authorised in the United Kingdom by the Prudential Regulation Authority (PRA) and is subject to regulation by the Financial Conduct Authority (FCA) and limited regulation by the PRA.

France: Sales and distribution are carried out by Union Bancaire Gestion Institutionnelle (France) SAS, a management company licensed by the French Autorité des Marchés Financiers, - licence n\* AMF GP98041; 116, av. des Champs Elysées I 75008 Paris, France T +33 1 75 77 80 80 Fax +33 1 44 50 16 19 www.ubpamfrance.com

Luxembourg: through UBP Asset Management (Europe) S.A., a Management Company authorised under Chapter 15 of the Law of 17 December 2010 relating to undertakings for collective investment (le "2010 Law") and an Alternative Investment Fund Manager authorised under the 12 July 2013 (the "AIFM Law"), which manages undertakings for collective investment subject to Part I of the 2010 Iaw and other types of funds which qualify as alternative investment funds. 287-289, route d'Arton P.O. Box 79 1150 Luxembourg T +352 228 007-1 F +352 228 007-2

Hong Kong: UBP Asset Management Asia Limited (CE No.: AOB278) is licensed with the Securities and Futures Commission to carry on Type 1 – Dealing in Securities, Type 4 – Advising on Securities and Type 9 – Asset Management regulated activities. The document is intended only for Institutional or Corporate Professional Investor and not for public distribution. The contents of this document have not been reviewed by the Securities and Futures Commission in Hong Kong. Investment involves risks. Past performance is not indicative of future performance. Investors should refer to the fund prospectus for further details, including the product features and risk factors. The document is intended only for **Institutional Professional Investor** and not for public distribution. The contents of this document is intended only for **Institutional Professional Investor** and not for public distribution. The contents of this document and any attachments/links contained in this document are for general information only and are not advice. The information does not take into account your specific investment objectives, financial situation and investment needs and is not designed as a substitute for professional advice. You should seek independent professional advice financial situation and investment needs before making an investment.

The contents of this document and any attachments/links contained in this document have been prepared in good faith. UBP Asset Management Asia Limited (UBP AM Asia) and all of its affiliates accept no liability for any errors or omissions. Please note that the information may also have become outdated since its publication. UBP AM Asia makes no representation that such information is accurate, reliable or completeness of such third-parties is not necessarily endorsed by UBP AM Asia, and UBP AM Asia has not checked the accuracy or completeness of such third-parties is not necessarily endorsed by UBP AM Asia, and UBP AM Asia has not checked the accuracy or completeness of such third-parties is not necessarily endorsed by UBP AM Asia, and UBP AM Asia has not checked the accuracy or completeness of such third-parties is not necessarily endorsed by UBP AM Asia, and UBP AM Asia has not checked the accuracy or completeness of such third-parties is not necessarily endorsed by UBP AM Asia, and UBP AM Asia has not checked the accuracy or completeness of such third-parties is not necessarily endorsed by UBP AM Asia, and UBP AM Asia has not checked the accuracy or completeness of such third-parties is not necessarily endorsed by UBP AM Asia, and UBP AM Asia has not checked the accuracy or completeness of such third-parties is not necessarily endorsed by UBP AM Asia.

Singapore: This document is intended only for accredited investors and institutional investors as defined under the Securities and Futures Act (Cap. 289 of Singapore) ("SFA"). Persons other than accredited investors or institutional investors (as defined in the SFA) are not the intended recipients of this document and must not act upon or rely upon any of the information in this document. The financial products or services to which this material relates will only be made available to clients who are accredited investors or institutional investors and the SFA. This document has not been respirents as introduced in subscription or purchase, of this product has of attributed, nor may the product has of the intended or sold, or be made the subject of an invitation for subscription or purchase, whether directly, to persons in Singapore other than (i) to institutional investors under Section 274 or 304 of the Securities and Futures Act (Cap. 289) of Singapore ("SFA"), (ii) to relevant persons pursuant to Section 275(1) or 305(1), or any person pursuant to. Section 275(1) or 305(2) of the SFA, and in accordance with the conditions specified in Section 275 or 305 of the SFA, or (iii) otherwise pursuant to, and in accordance with the conditions of the SFA. This advertisement has not been releviented by the Monetary Authority of Singapore ("SFA").